

Features

•

- ✓ Input voltage:176~264VAC
- ✓ $-25^{\sim}+60^{\circ}$ C working temperature(refer to derating curve)
- ✓ Fan cooling
- ✓ Protections: Short circuit/Over load
- ✓ 100% full load burn-in test
- ✓ High efficiency, High reliability
- ✓ 2 years warranty
- Applications: LED display, LED indicator light, LED TV wall and so on.

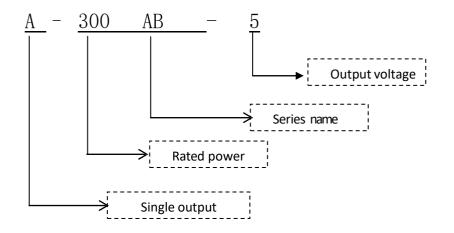
• Standard

EN55024\EN61000-4-2, 3, 4, 5, 6, 8, 11\GB17625. 1\EN61000-3-2, -3\EN55022\GB4943\UL1012

• Product description

A-300AB is 300W Led display power supply. The input voltage rang is $176 \sim 264$ VAC and output voltages are 2.8V, 3.3V, 3.8V, 4.2V, 4.5V, 5V. It can be applied to Led display, LED indicator light and other Led display fields. This series product is ultra-thin design, with a height of only 31.2mm, and can adapt to a variety of box size requirements. Super high efficiency, compact shell design and good heat dissipation ensure the long-term stable work of this series of products.

Model Encoding





• SPECIFICATION

Model		A-300AB-2.8	A-300AB-3. 3	A-300AB-3.8	A-300AB-4. 2	A-300AB-4. 5	A-300AB-5	
Input	Voltage range	176~264VAC						
	Input current	230VAC/3.8A						
	Efficiency	≥82%	≥83%	≥84%	≥85%	≥86%	≥86%	
	Frequency range	47~63HZ	l	<u></u>			<u></u>	
	Leakage current Inrush	<pre><1mA/240VAC Cold start 60A/230VAC</pre>						
current DC voltage 2.8V 3.3V 3.8V				4.2V	4.5V	5V		
Output	Rated							
	current	60A	60A	60A	60A	60A	60A	
	Power	168W	198W	228W	252W	270W	300W	
	Voltage adj.range	/	/	/	/	/	/	
	Ripple and noise	200mVp-p	200mVp-p	200mVp-p	200mVp-p	200mVp-p	200mVp-p	
	Set up, rise time	3000ms, 50ms/ (230VAC) 100% load 20ms/230VAC 100% load						
	Hold up time Line regulation	$\pm 0.5\%$	$\pm 0.5\%$	±0.5%	$\pm 0.5\%$	±0.5%	±0.5%	
	Load regulation	±1.0%	±1.0%	±1.0%	±1.0%	±1.0%	±1.0%	
EMC	Output Voltage	±1.0%	±1.0%	±1.0%	±1.0%	±1.0%	±1.0%	
	Accuracy EMS	Design refer to:EN55024 ;EN61000-4-2, 3, 4, 5, 6, 8, 11						
	Harmonic current	Design refer to:GB17625.1;EN61000-3-2,-3						
	EMC	Design refer to:EN55022,						
Safety Protecti on	Safety standard	Design refer to:GB4943/UL1012						
	Withstand voltage	I/P-O/P:1.8KVac/10mA;I/P-CASE:1.5KVac/10mA;O/P-CASE:0.5KVAC/10mA Each testing time:lmin						
	Isolation resistance	I/P-0/P:100M ohms; I/P-Case:100M ohms; 0/P-Case:100M ohms						
	Over Voltage	/						
	Over load	$110{\sim}150\%$ rated Hiccup mode, recovers automatically after fault condition is removed						
	Over Temperature	/						
	Short circuit	Hiccup mode, recovers automatically after fault condition is removed						
Envirome nt	Working temperature and humidity	-25~60°C 20%~95%RH no condensing (refer to derating curve)						
	Storage temperature and humidity	-40°C~85°C; 10%~95%RH no condensing						
	Vibration	Frequency range 10 $^{\sim}$ 500Hz, acceleration 2G, each sweep cycle for 10min, 6 sweep cycles along X, y, Z axis						
	Shock	Acceleration	: 20g, duration	n: 11ms, 3 imp	acts along X,	y, Zaxis	-	



Led Display Power Supply

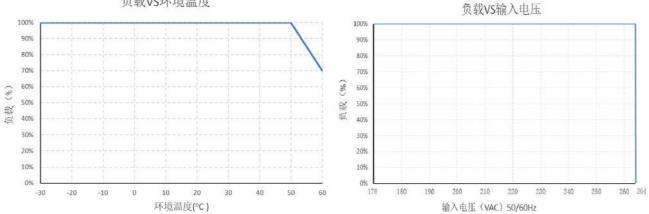
	Altitude	2000mtrs(for every 100 m higher than 2000 m, the ambient temperature decreases by 0.6 $^\circ\!\!\!C)$				
Reliabil ity	MTBF	25℃:200000Hrs, MIL-217 Method				
Others	Size	212*81.5*31.2mm (mm (L*W*H)				
	Packing	0.75Kg/pcs,30pcs/carton, 24KG/carton				
	Cooling mode	□ Free air cooling 🖌 Fan				
	Extension mode	\Box three proofings \Box terminal cover \Box Low temperature start (-40°C) \Box Others				
	*In order to extend the lifetime, it is recommended to configure the load more than 30% of the					
Remarks	remaining allowance. For example: the power of the device requires 100W, then use the power of					
	not less than 130W.					
	*Ripple test method: 20MHz oscilloscope in power output terminal test, oscilloscope probe wire					
	length is not more than 12mm, and input parallel 47uF electrolytic capacitors and 0.1uF high					
	frequency capacitance probe.					
	*All electrical performance tests are performed at 25 C.					
	*When the product is used in full load, the aluminum plate with an area of 400 * 400 * 3mm shall					
	be added for auxiliary heat dissipation.					
	*The power supply is a part of the components of the equipment system. All EMC tests are conducted					
	by installing the sample on the metal plate. The power supply shall be confirmed with the terminal equipment for electromagnetic compatibility.					
	equipment for electromagnetic compatibility.					



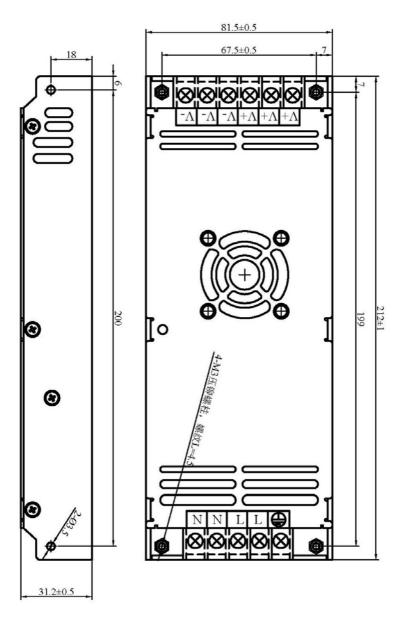
Derating curve

负载VS环境温度

• Static Characteristics



Mechanical Specification

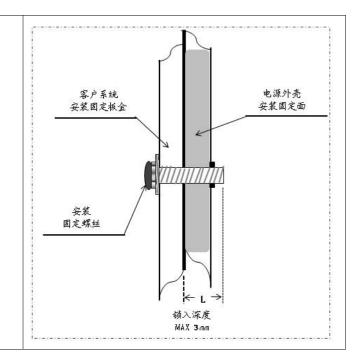




Installation

Warning

- Using the mounting screws M3*6mm,
- Deep housing screw depth Max 4mm,
- As shown on the right



• Product installation and Instructions:

1. When installing, please follow the mechanical size and installation method.

2. Before commissioning, please check and proofread the connections on the terminals to make sure that the input and output, AC and DC, positive and negative poles, voltage and current values are correct, to prevent the occurrence of reverse connection errors and to avoid damage to power supply and user equipment.

3. Please use the multimeter to measure whether the fire line, zero line and ground line are short-circuited and whether the output terminal is short-circuited before power is turned on.

4. Do not exceed the nominal value of the power supply in use, so as to avoid affecting the reliability of the product. If you need to change the output parameters of the power supply, please consult the technical department of our company before using the power supply to ensure the effectiveness and reliability of the use. 5. To ensure safety and reduce interference, ensure reliable grounding of grounding end (grounding wire>AWG18#).

 6_{S} If the power supply fails, please do not repair it without authorization. Please contact our customer service department as soon as possible. Customer service line: 86-519-85215050.

• Transport and storage:

1、Transport:

This packing is suitable for transportation of automobiles, ships, airplanes and trains. It should be rainproof and handled civilly during transportation.

2、Storage:

When the product is not in use, it should be placed in the packing box. The storage environment temperature and relative humidity should meet the requirements of the product. There should be no corrosive gas or products in the warehouse, and there should be no strong mechanical vibration, impact and strong magnetic field. Packing box should be at least 20 cm high from the ground, do not allow water immersion. If the storage time is too long (more than one year), it should be re-examined by professionals before it can be used.